

Kaiser Family Foundation/CNN

Working-Class Whites Poll

Selected Findings

September 2016



Kaiser Family Foundation/CNN Working-Class Whites Poll

Conventional Wisdom

September 2016

Working-Class Whites Are More Likely to Be Dissatisfied with Direction of Country than College-Educated Whites

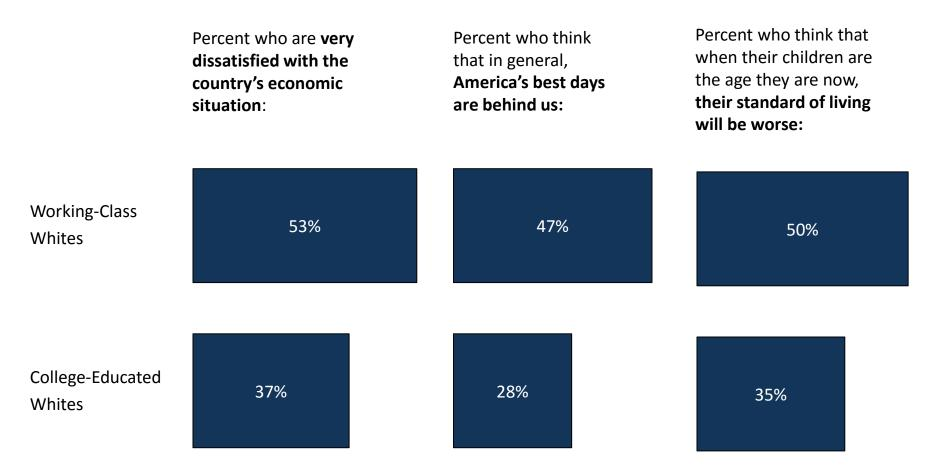
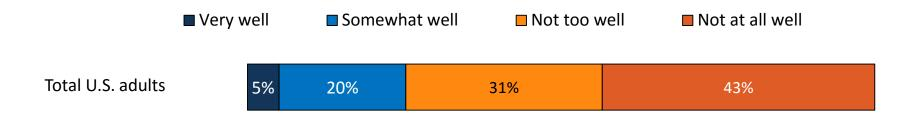




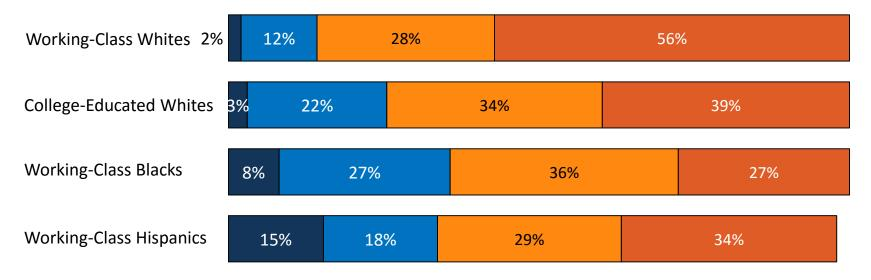
Exhibit 1.2

Majority of Working-Class Whites Feel the Federal Government Does Not Represent Their Views

How well do you feel the government in Washington represents the views of people like yourself?



By Key Subgroups:



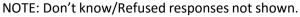
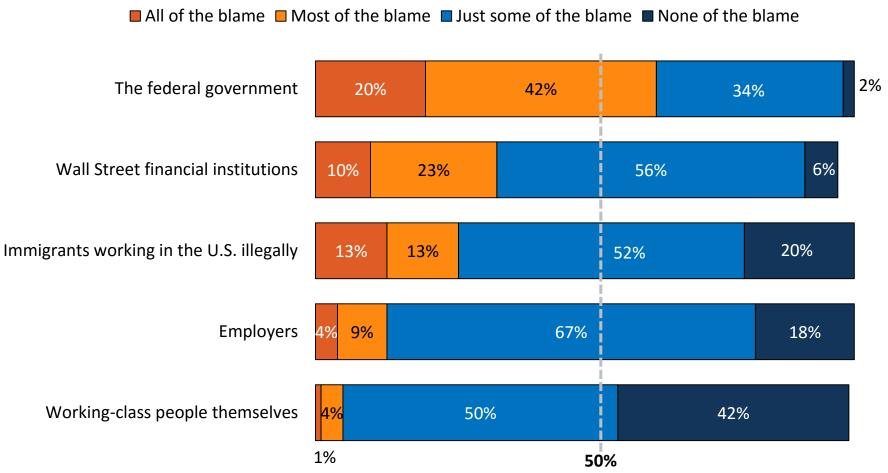




Exhibit 1.3

Majority of Non-College Whites Blame the Federal Government for the Economic Problems Facing the Working Class

AMONG WORKING-CLASS WHITES: How much blame do you think each of the following deserves for the economic problems facing the working class?



NOTE: Don't know/Refused responses not shown.

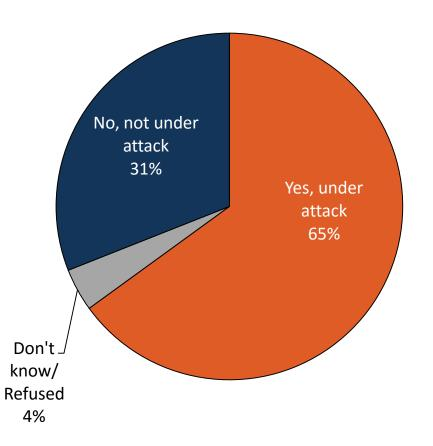


Two-Thirds of Working-Class Whites Feel Christian Values Under Attack; Almost Four in Ten See Increasing Diversity as Harmful

AMONG WORKING-CLASS WHITES:

Do you think that Christian values are under attack in America today, or not?

Which comes closer to your view about the increasing racial and ethnic diversity in America?



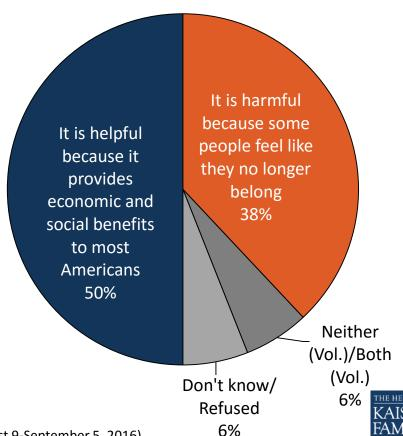


Exhibit 1.5

Working-Class Whites More Likely to See Immigrants as Burden, More Likely to Support Deportation of Illegal Immigrants

Percent who agree that "immigrants today are a burden on our country because they take our jobs, housing, and health care:"

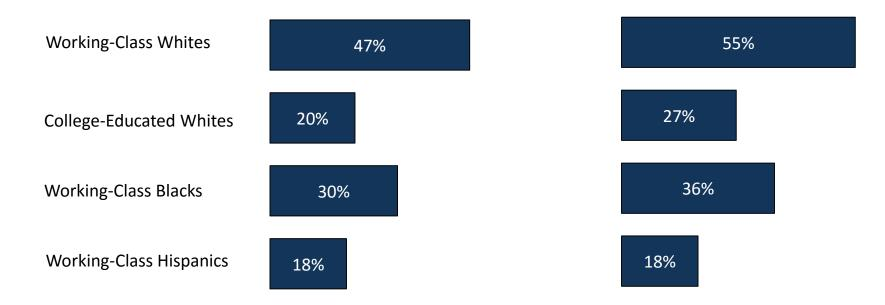
Percent who say the government should attempt to deport all people currently living in the country illegally:

Total U.S. Adults

31%

39%

By Key Subgroups:





Working-Class Whites More Likely than Other Groups to Agree with Negative Stereotypes of Recent Muslim, Latin Immigrants

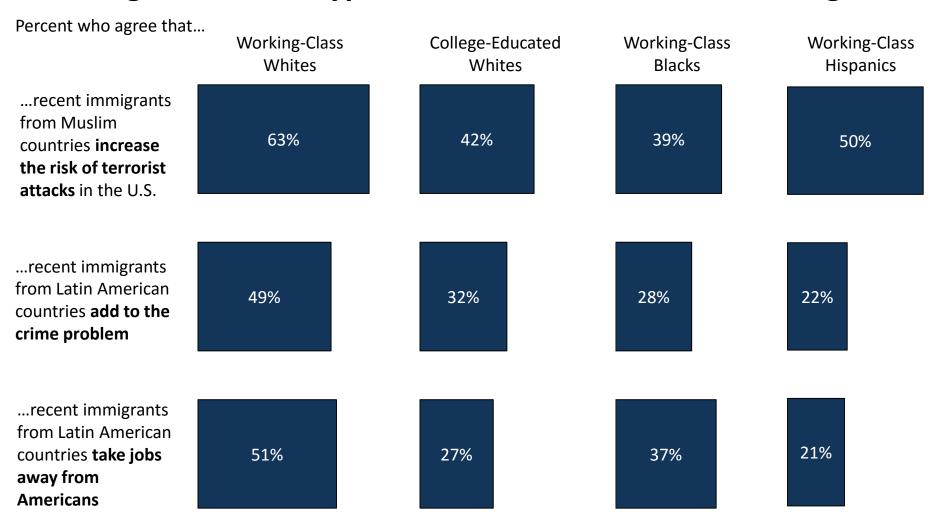
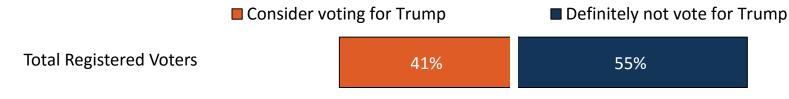




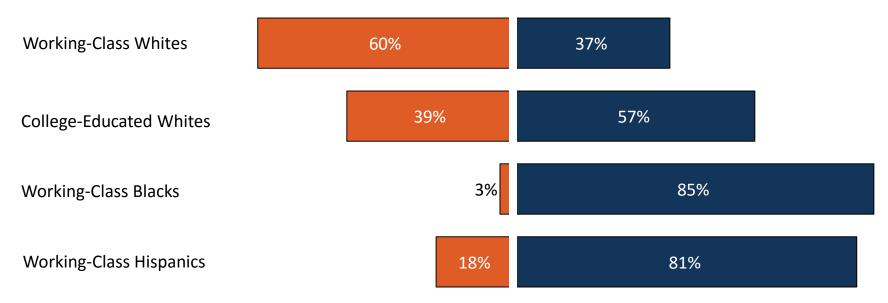
Exhibit 1.7

Majority of Working-Class White Voters Say They Would Consider Voting for Donald Trump

<u>AMONG REGISTERED VOTERS:</u> Thinking about the upcoming presidential election, would you CONSIDER voting for Donald Trump, or would you DEFINITELY NOT vote for him?



By Key Subgroups:






NOTE: Don't plan to vote (Vol.) and Don't know/Refused responses not shown. SOURCE: Kaiser Family Foundation/CNN Working-Class Whites Poll (conducted August 9-September 5, 2016)

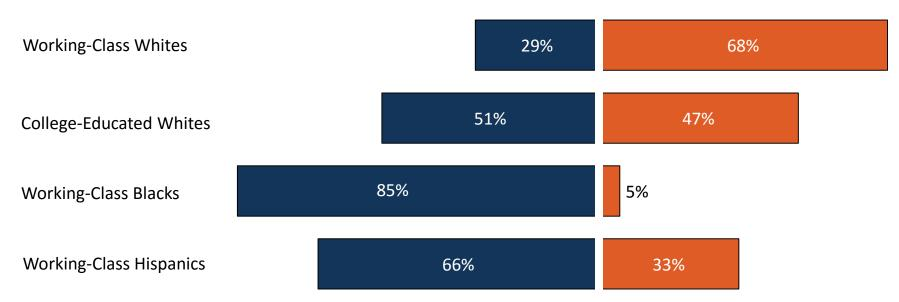
Exhibit 1.8

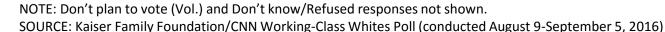
Two-Thirds of Working-Class White Voters Say They Would Definitely Not Vote for Hillary Clinton

<u>AMONG REGISTERED VOTERS:</u> Thinking about the upcoming presidential election, would you CONSIDER voting for Hillary Clinton, or would you DEFINITELY NOT vote for her?



By Key Subgroups:

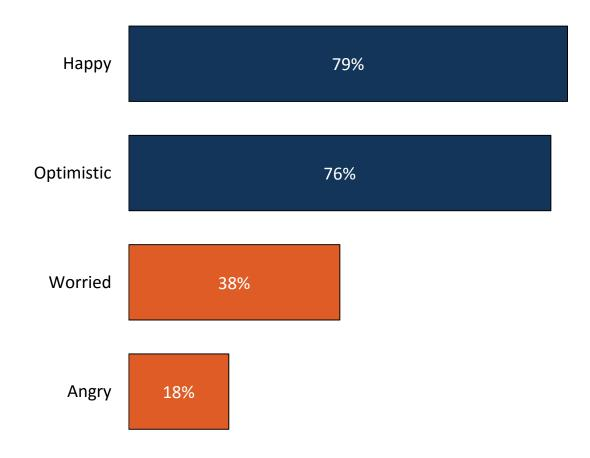






Large Majority of Working-Class Whites Are Happy About How Things Are Going in Their Own Lives; Few Say They Are Angry

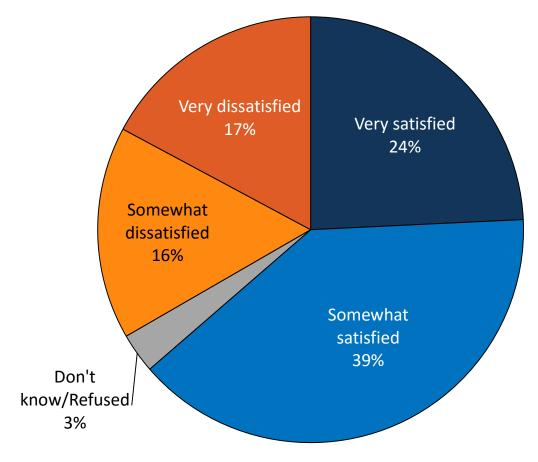
<u>AMONG WORKING-CLASS WHITES</u>: Percent who say each of the following describes how they feel about how things are going in their own lives today:





Nearly Two-Thirds of Working-Class Whites Are Satisfied with Their Personal Financial Situation

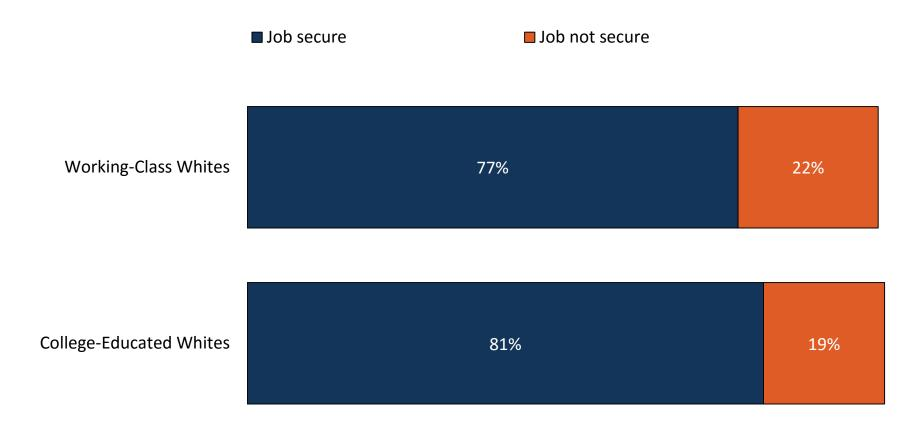
<u>AMONG WORKING-CLASS WHITES</u>: Overall, would you say you are satisfied or dissatisfied with your own personal financial situation?

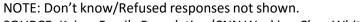




Most Employed Working-Class Whites Feel Their Job Is Secure

AMONG WHITES WHO ARE EMPLOYED FULL TIME OR PART-TIME: Do you feel your job is secure, that if you do good work you will be able to keep it as long as you want, or don't you feel this way?

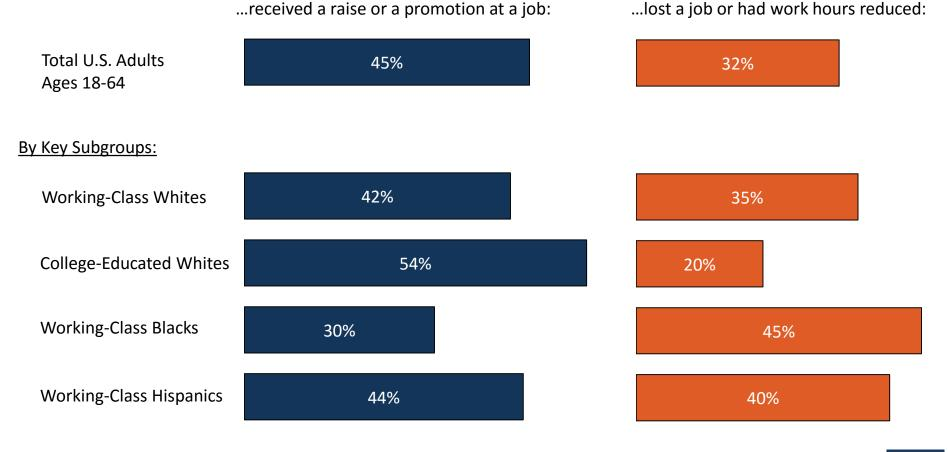






Employment Good News and Bad News

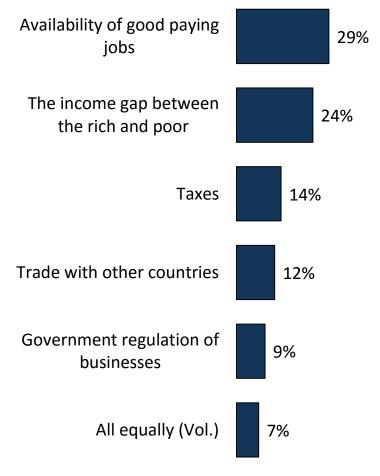
AMONG THOSE AGES 18-64: Percent who say that during the past 12 months, they or another family member living in their household have...





Working-Class Whites See Jobs and Income Gap as Top Economic Issues for Next President to Address

<u>AMONG WORKING-CLASS WHITES</u>: Which of the following economic issues do you think is most important for the next president to address?

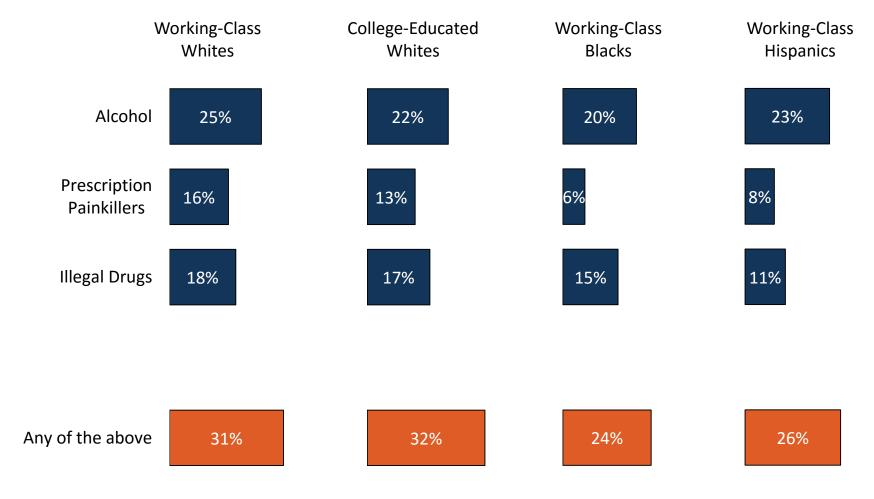




NOTE: None of these (Vol.), Something else (Vol.), and Don't know/Refused responses not shown. SOURCE: Kaiser Family Foundation/CNN Working-Class Whites Poll (conducted August 9-September 5, 2016)

Working-Class Whites and College-Grad Whites Report Similar Rates of Experiences with Addiction

Percent who say that they themselves, or a close friend or family member, has ever been addicted to:







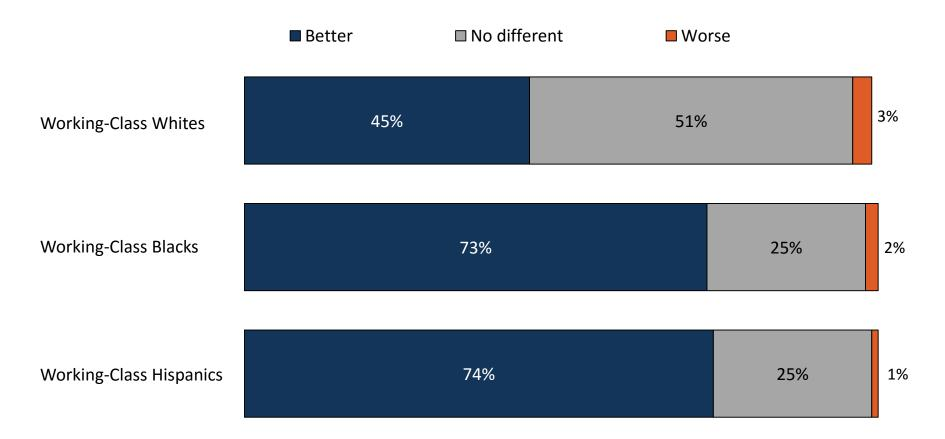
Kaiser Family Foundation/CNN Working-Class Whites Poll

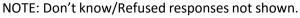
Race Versus Class

September 2016

Half of Working-Class Whites Think Their Lives Would Be No Different with a College Degree

AMONG THOSE WITHOUT A FOUR-YEAR DEGREE: Do you think your life would be better, worse, or no different if you had a four-year college degree?



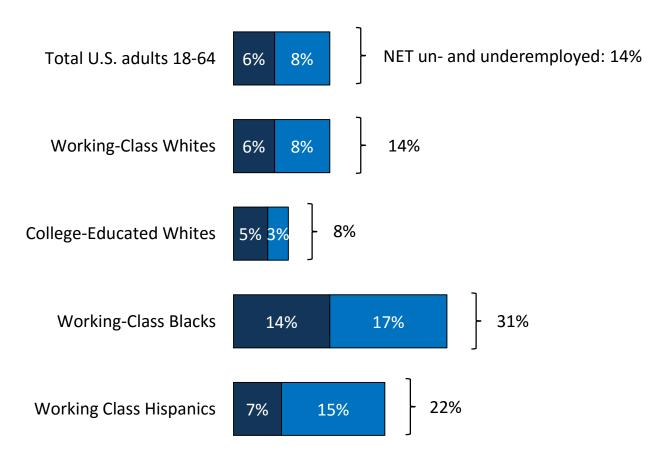




Among Working Class, Whites Less Likely than Blacks and Hispanics to Be Unemployed or Underemployed

AMONG THOSE AGES 18-64: Percent who report that they are:

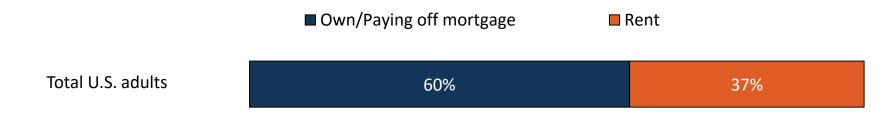
- Unemployed and currently seeking work
- Working part-time but would prefer full-time work



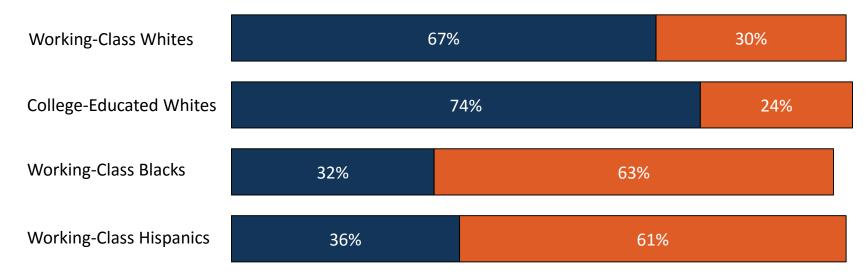


Larger Share of Working-Class Whites Report Owning Their Home than Black and Hispanic Peers

Do you own or rent your home?



By Key Subgroups:



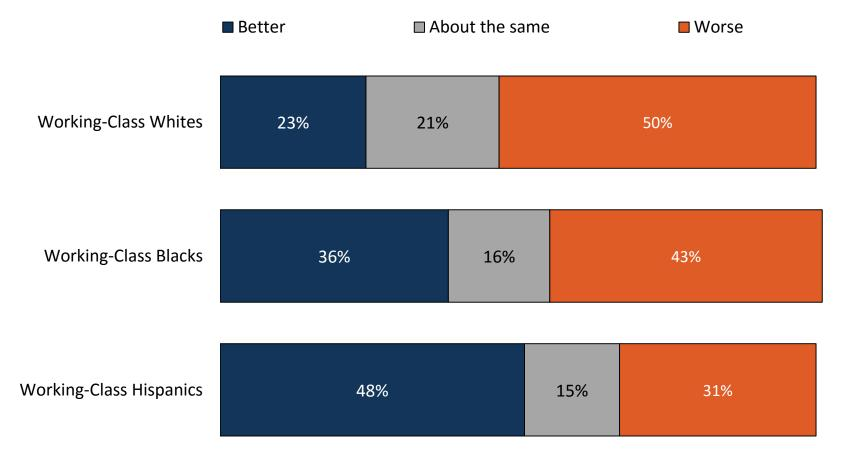


NOTE: Other (Vol.) and Don't know/Refused responses not shown.

SOURCE: Kaiser Family Foundation/CNN Working-Class Whites Poll (conducted August 9-September 5, 2016)

Working-Class Whites Less Likely to Express Optimism about Children's Future than Black, Hispanic Peers

When your children are the age you are now, do you think their standard of living will be better, about the same, or worse than yours is now?





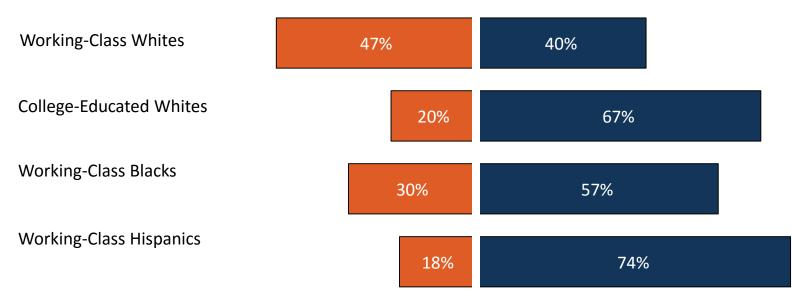
NOTE: Don't have children/Don't plan to have children (Vol.) and Don't know/Refused responses not shown. SOURCE: Kaiser Family Foundation/CNN Working-Class Whites Poll (conducted August 9-September 5, 2016)

Working-Class Whites More Likely Than Blacks, Hispanics to See Immigrants as a Burden on the Country

Which of the following comes closer to your view? Immigrants today strengthen our country because of their hard work and talents, OR immigrants today are a burden on our country because they take our jobs, housing and health care?



By Key Subgroups:

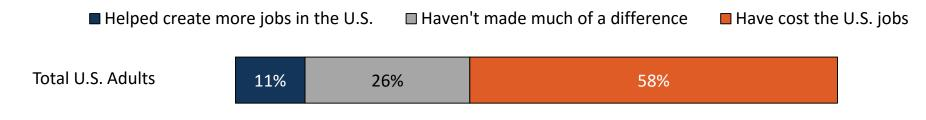




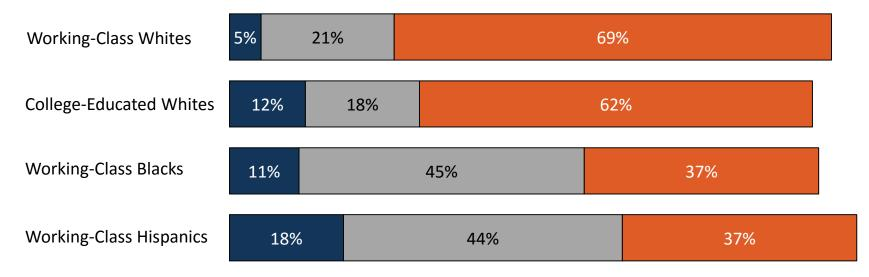
NOTE: Both (Vol.), Neither (Vol.), and Don't know/Refused responses not shown. SOURCE: Kaiser Family Foundation/CNN Working-Class Whites Poll (conducted August 9-September 5, 2016)

Working-Class Whites More Likely than Black, Hispanic Peers to Say Trade Agreements Have Cost the U.S. Jobs

Do you think that trade agreements between the United States and other countries have helped create more jobs in the U.S., have cost the U.S. jobs, or haven't they made much of a difference?



By Key Subgroups:

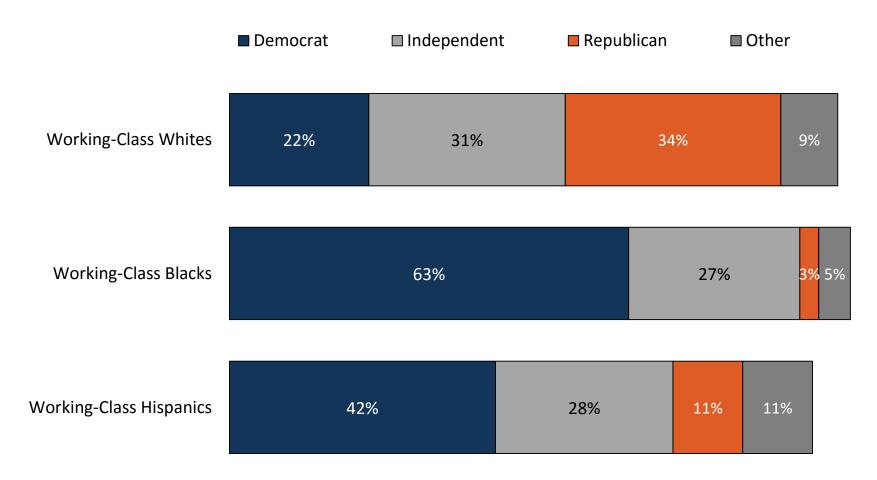




NOTE: Don't know/Refused responses not shown.

Within Working Class, Party Identification Differs by Race

Generally speaking, do you usually think of yourself as a Democrat, a Republican, an independent or what?





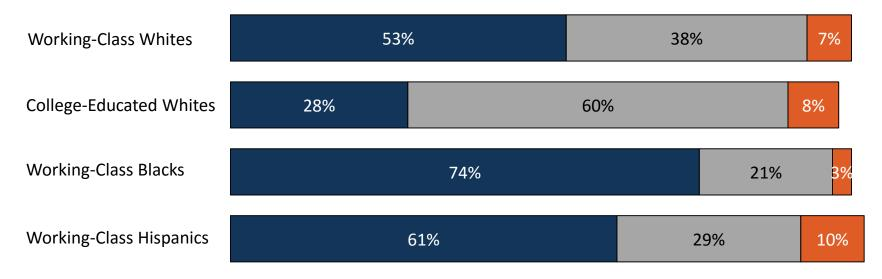
NOTE: Don't know/Refused responses not shown.

Across Racial Lines, Majorities of Working-Class Adults Say Federal Government Does Not Do Enough for People like Them

Next, we'd like to ask you about how much help the federal government provides to some different groups. Do you think the government does too much, not enough, or about the right amount **for people like you**?



By Key Subgroups:

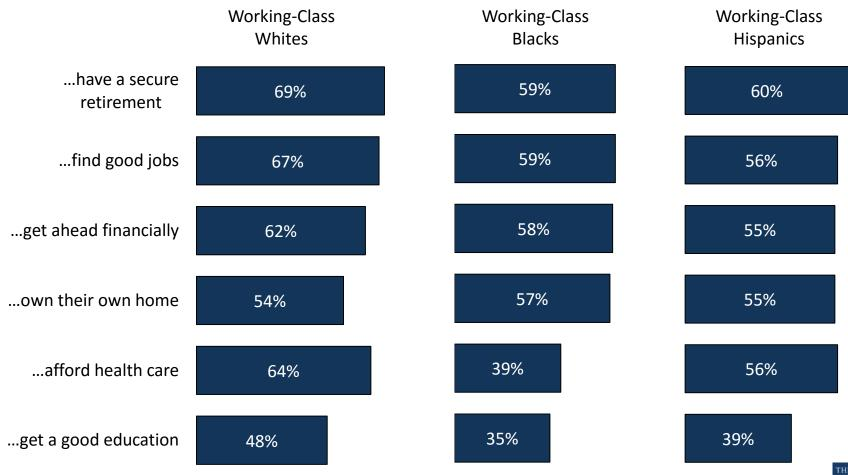






Majorities of Working Class Say It Has Become Harder for People like Them to Get Ahead Financially, Find Good Jobs

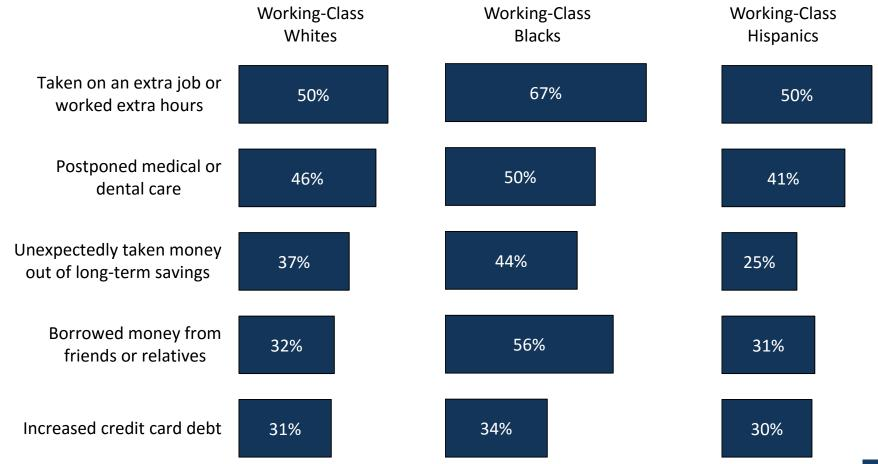
Percent who say that in the past few years, it has become harder for people like them to...





Across Racial Lines, Many Working-Class Adults Report Taking Measures to Make Ends Meet

Percent who say that in the past 12 months, they or another family member living in their household have done each of the following to make ends meet:





Across Racial Lines, Vast Majorities of Working Class Say They Feel Happy, Optimistic About Their Own Lives

Percent who say each of the following describes how they feel about how things are going in their own lives today:







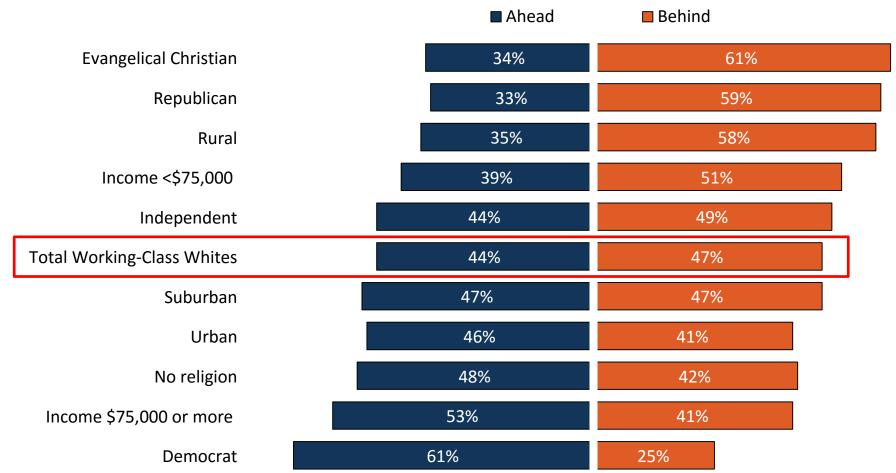
Kaiser Family Foundation/CNN Working-Class Whites Poll

Not a Monolith

September 2016

Working-Class Whites' Responses on Whether U.S.'s Best Days Are Ahead or Behind Vary By Party, Income, Region, Religion

AMONG WORKING-CLASS WHITES: In general, do you think America's best days are ahead of us or behind us?



NOTE: Don't know/Refused responses not shown.

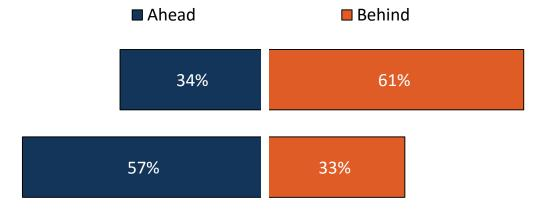


Working-Class Whites' Attitudes About Direction of Country Vary By Attitudes Toward Immigration, Work Experiences

AMONG WORKING-CLASS WHITES: In general, do you think America's best days are ahead of us or behind us?

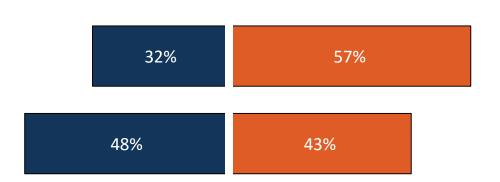
Those who believe that immigrants are "a **burden** on our country because they take our jobs, housing, and health care"

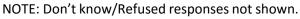
Those who believe that immigrants "strengthen our country because of their hard work and talents"



Those who say they or a family member in their household has lost a job/had work hours reduced in the past year

Those who say no one in their household has lost a job/had work hours reduced in past year

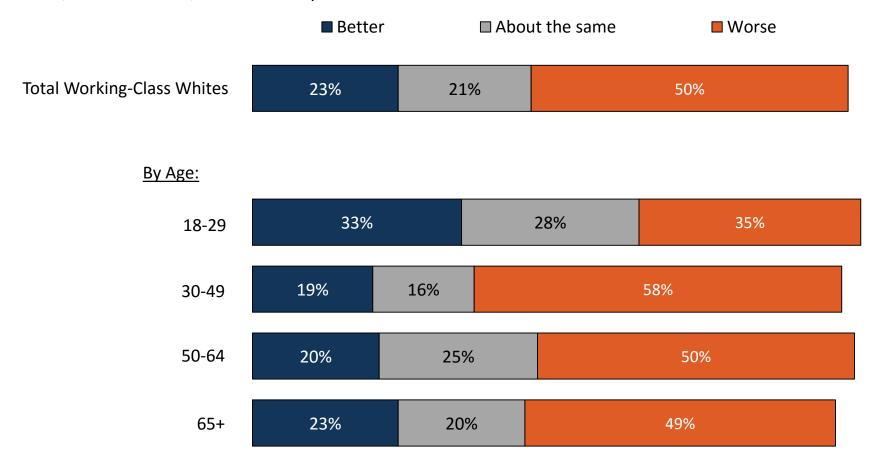






Younger Working-Class Whites Less Likely to Be Pessimist about Their Children's Future Standard of Living

<u>AMONG WORKING-CLASS WHITES</u>: When your children are the age you are now, do you think their standard of living will be better, about the same, or worse than yours is now?



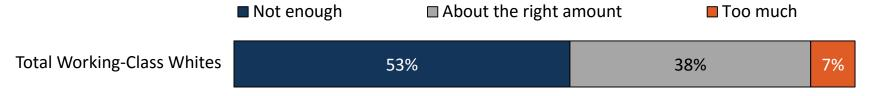


NOTE: Don't have children/Don't plan to have children (Vol.) and Don't know/Refused responses not shown. SOURCE: Kaiser Family Foundation/CNN Working-Class Whites Poll (conducted August 9-September 5, 2016)

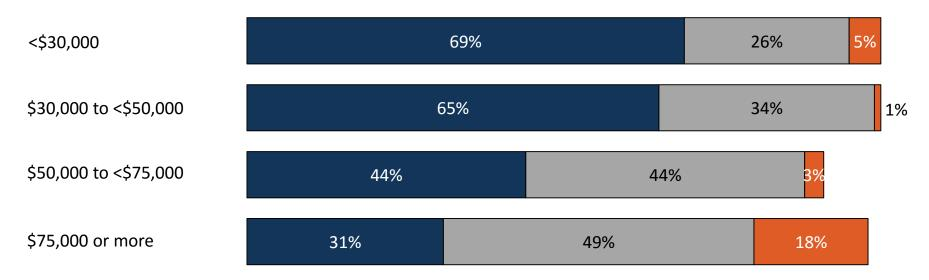
Exhibit 3.4


Working-Class Whites with Lower Incomes More Likely to Say Federal Government Is Not Doing Enough for People like Them

<u>AMONG WORKING-CLASS WHITES</u>: Next, we'd like to ask you about how much help the federal government provides to some different groups. Do you think the government does too much, not enough, or about the right amount **for people like you?**



By Household Income:

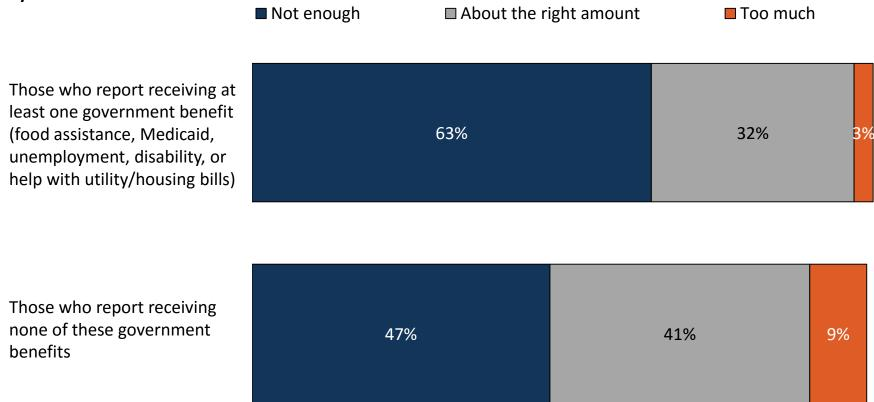







Working-Class Whites who Receive Government Benefits More Likely to Say Government Should Do More for People like Them

<u>AMONG WORKING-CLASS WHITES</u>: Next, we'd like to ask you about how much help the federal government provides to some different groups. Do you think the government does too much, not enough, or about the right amount for **people like you?**

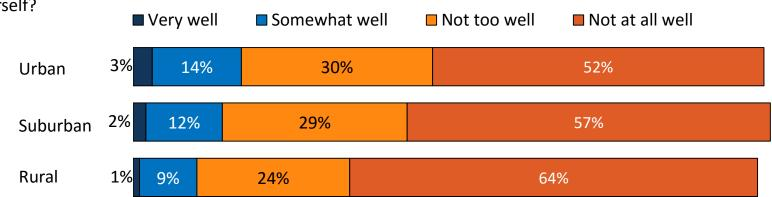




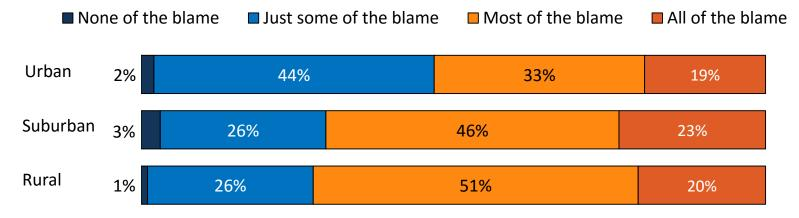



Rural Working-Class Whites More Likely than Urban Peers to Report Negative Views of Federal Government

<u>AMONG WORKING-CLASS WHITES:</u> How well do you feel the government in Washington represents the views of people like yourself?



<u>AMONG WORKING-CLASS WHITES:</u> How much blame do you think the federal government deserves for the economic problems facing the working class?







Working-Class Whites' Views on Cultural Changes Vary By Religious Affiliation

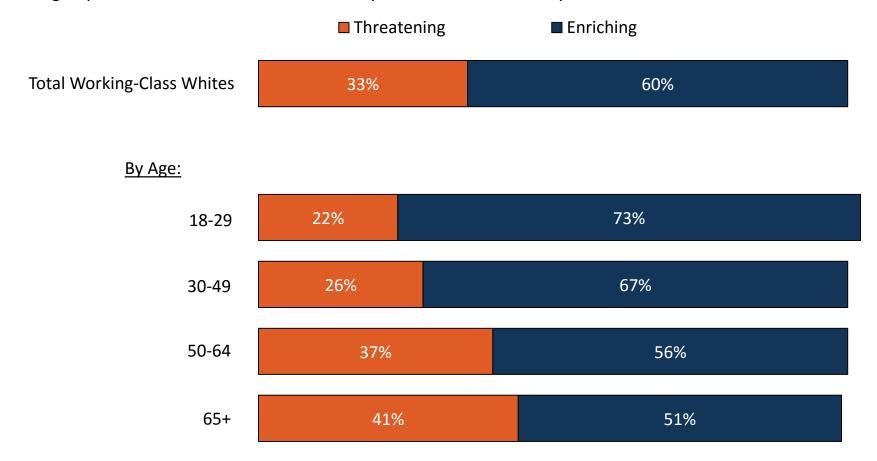
AMONG Percent who say Christian Percent who say increasing racial **WORKING-CLASS** values are under attack in and ethnic diversity is mostly WHITES: America today: threatening American culture: **Total Working-Class Whites** 33% 65% By Religious Affiliation: 48% **Evangelical Christian** 89% Mainline Protestant 39% 73% Catholic 28% 61% No Religion 19% 41%



NOTE: Question wording abbreviated. See topline for full question wording. SOURCE: Kaiser Family Foundation/CNN Working-Class Whites Poll (conducted August 9-September 5, 2016)

Younger Working-Class Whites Less Likely to See Increasing Diversity as Threatening American Culture

<u>AMONG WORKING-CLASS WHITES</u>: Overall, do you think having an increasing number of people of many different races, ethnic groups and nationalities in the US is mostly THREATENING or mostly ENRICHING American culture?

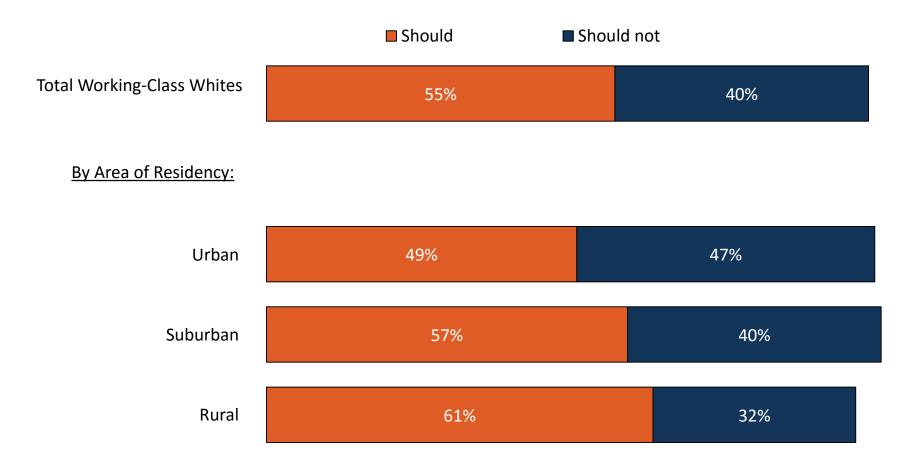




NOTE: Not affecting American culture (Vol.) and Don't know/Refused responses not shown. SOURCE: Kaiser Family Foundation/CNN Working-Class Whites Poll (conducted August 9-September 5, 2016)

Urban Working-Class Whites Less Likely to Believe Government Should Attempt to Deport All Illegal Immigrants

<u>AMONG WORKING-CLASS WHITES:</u> Do you think the government should attempt to deport all people currently living in the country illegally or should the government not attempt to do that?



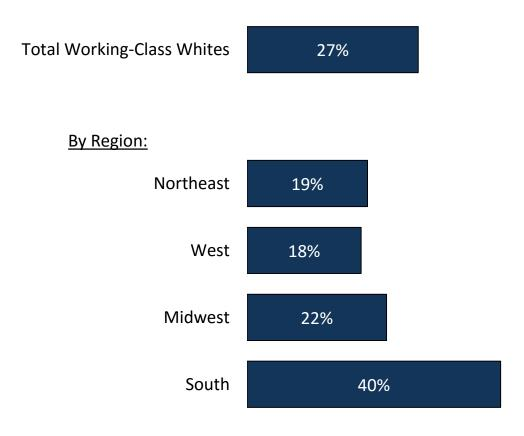


NOTE: Don't know/Refused responses not shown.

SOURCE: Kaiser Family Foundation/CNN Working-Class Whites Poll (conducted August 9-September 5, 2016)

Southern Working-Class Whites More Likely to Report Being Negatively Affected by Undocumented Immigrants Taking Jobs

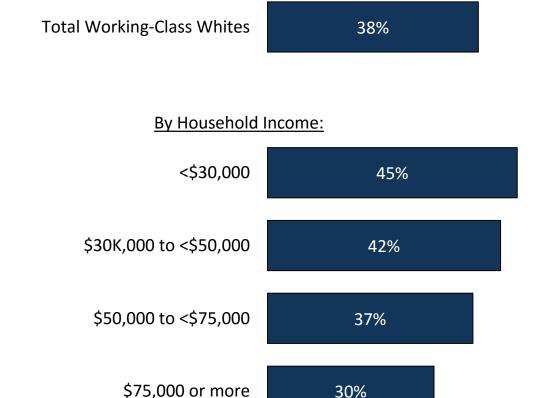
<u>AMONG WORKING-CLASS WHITES</u>: Percent who say their family has been personally affected in a negative way by immigrants who are in the country illegally taking jobs in their community:





Working-Class Whites with Lower Incomes More Likely to Report Feeling Worried about Their Own Lives

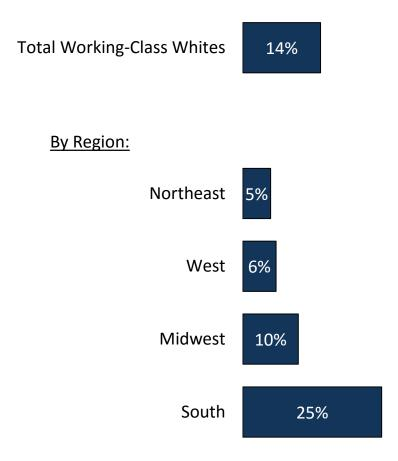
AMONG WORKING-CLASS WHITES: Percent who say they feel worried about how things are going in their own lives today:





Southern Working-Class Whites More Likely to Report Not Having Health Insurance

AMONG WORKING-CLASS WHITES: Percent who say they do not have health insurance at this time:



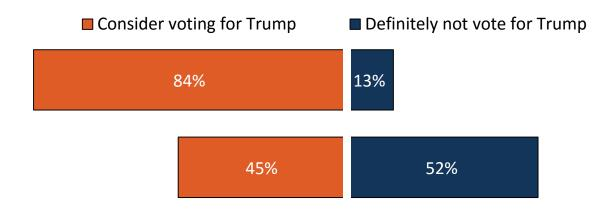


Among Working-Class White Voters, Support for Donald Trump Varies by Attitudes on Diversity and Immigration

AMONG WORKING-CLASS WHITE REGISTERED VOTERS: Thinking about the upcoming presidential election, would you CONSIDER voting for Donald Trump, the Republican Party candidate, or would you DEFINITELY NOT vote for him?

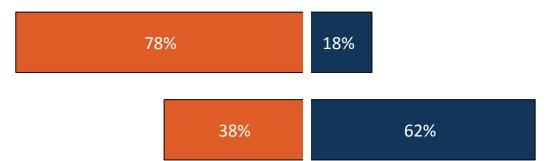
Those who say increasing racial and ethnic diversity is mostly **threatening** American culture

Those who say increasing racial and ethnic diversity is mostly **enriching** American culture



Those who believe that immigrants are "a **burden** on our country because they take our jobs, housing, and health care"

Those who believe that immigrants "strengthen our country because of their hard work and talents"





NOTE: Don't plan to vote (Vol.) and Don't know/Refused responses not shown. SOURCE: Kaiser Family Foundation/CNN Working-Class Whites Poll (conducted August 9-September 5, 2016)



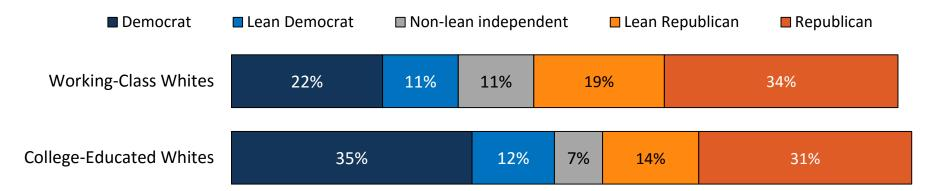
Kaiser Family Foundation/CNN Working-Class Whites Poll

Politics and Partisanship

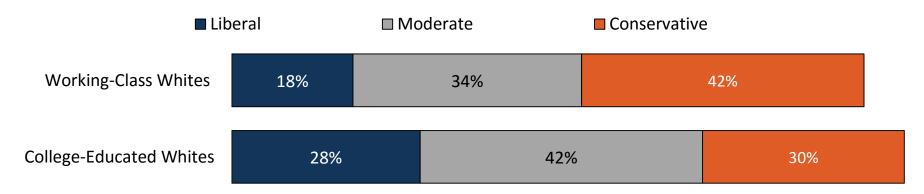
September 2016

Working-Class Whites Less Likely than College-Educated Whites to Identify as Democrats, More Likely to Be Conservative

Generally speaking, do you usually think of yourself as a Democrat, a Republican, an independent or what? IF INDEPENDENT/OTHER/DK: Do you lean more towards the Democratic or Republican Party?



Would you say your views in most political matters are liberal, moderate, or conservative?



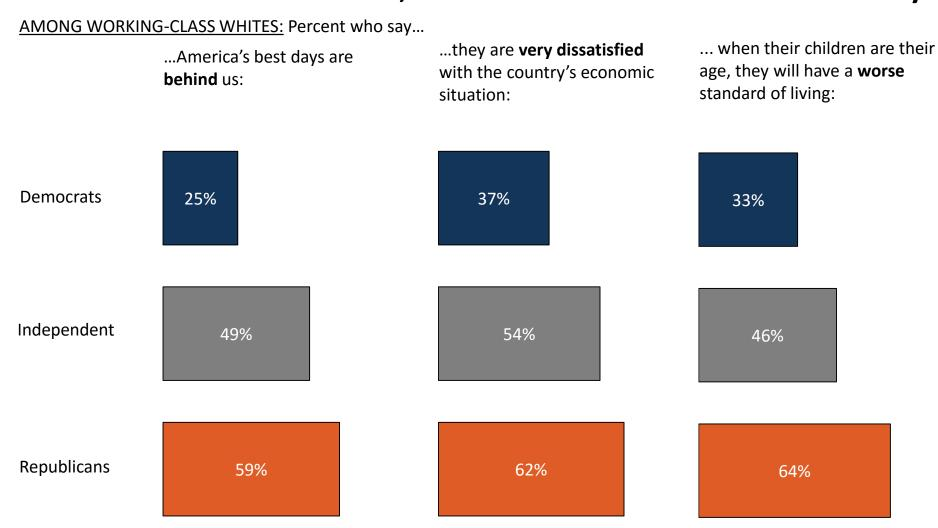


NOTE: Don't know/Refused responses not shown.

SOURCE: Kaiser Family Foundation/CNN Working-Class Whites Poll (conducted August 9-September 5, 2016)

Exhibit 4.2

Among White Working Class, Republicans More Likely than Democrats to Be Dissatisfied, Pessimistic about Direction of Country

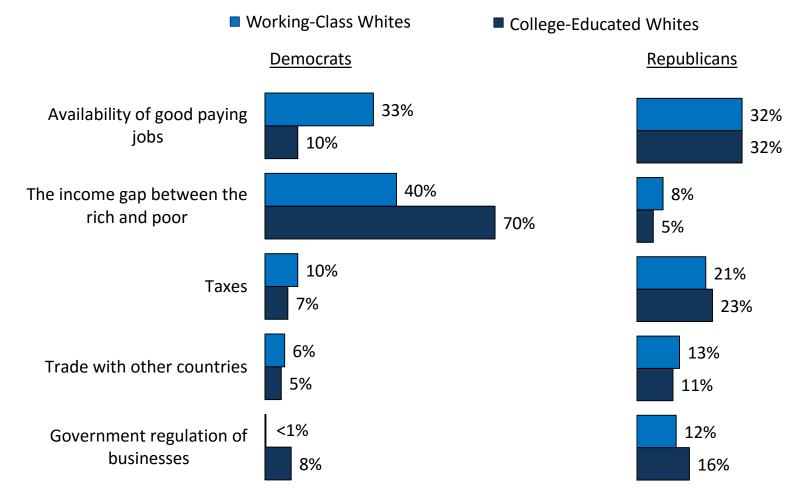




NOTE: Don't have children/Don't plan to have children (Vol.) and Don't know/Refused responses not shown. SOURCE: Kaiser Family Foundation/CNN Working-Class Whites Poll (conducted August 9-September 5, 2016)

Top Economic Concerns Vary by Party for Both Working-Class and College-Educated Whites

Percent who say each of the following economic issues are the most important for the next president to address:



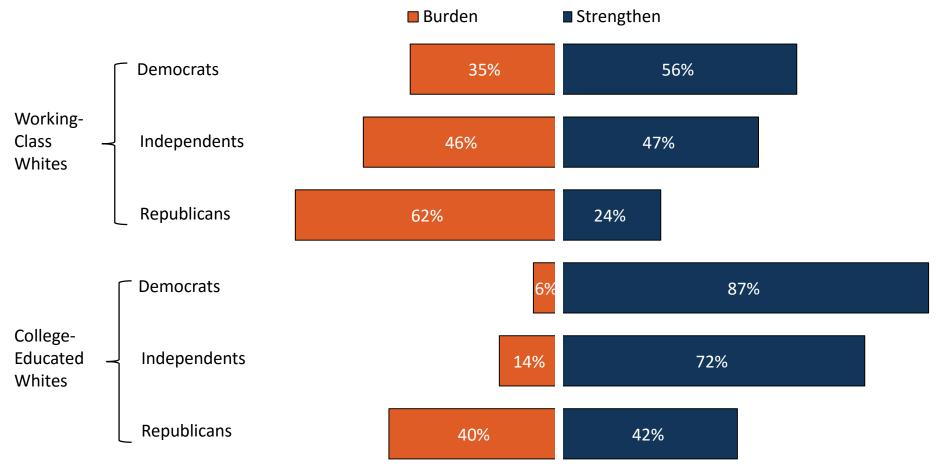


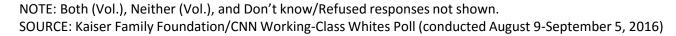
NOTE: None of these (Vol.), All equally (Vol.), Something else (Vol.), and Don't know/Refused responses not shown. SOURCE: Kaiser Family Foundation/CNN Working-Class Whites Poll (conducted August 9-September 5, 2016)

Exhibit 4.4

Across Political Spectrum, White Working Class More Likely than White College Grads to See Immigrants as a Burden

Which of the following comes closer to your view? Immigrants today strengthen our country because of their hard work and talents, OR immigrants today are a burden on our country because they take our jobs, housing and health care?



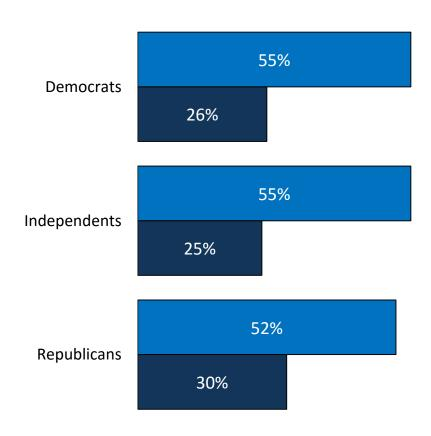




For Whites, Education Matters More than Party in Perception of Whether Government Does Enough for "People like You"

Percent who say the federal government does not do enough to help people like them:

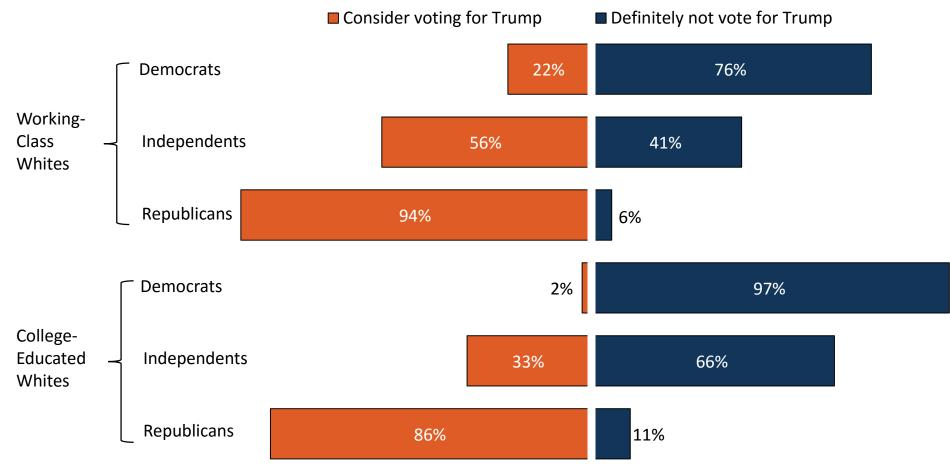






Among White Democratic Voters, Working Class More Likely than College Grads to Say They'd Consider Voting for Trump

AMONG REGISTERED VOTERS: Thinking about the upcoming presidential election, would you CONSIDER voting for Donald Trump, the Republican Party candidate, or would you DEFINITELY NOT vote for him?

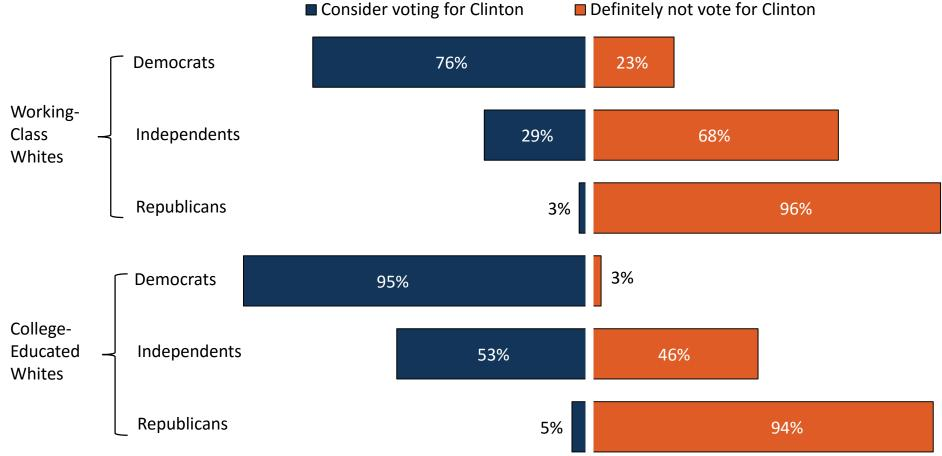


NOTE: Don't plan to vote (Vol.) and Don't know/Refused responses not shown. SOURCE: Kaiser Family Foundation/CNN Working-Class Whites Poll (conducted August 9-September 5, 2016)



Almost a Quarter of Working-Class White Democrats Say They Would Definitely Not Vote for Hillary Clinton

<u>AMONG REGISTERED VOTERS</u>: Thinking about the upcoming presidential election, would you CONSIDER voting for Hillary Clinton, the Democratic Party candidate, or would you DEFINITELY NOT vote for her?

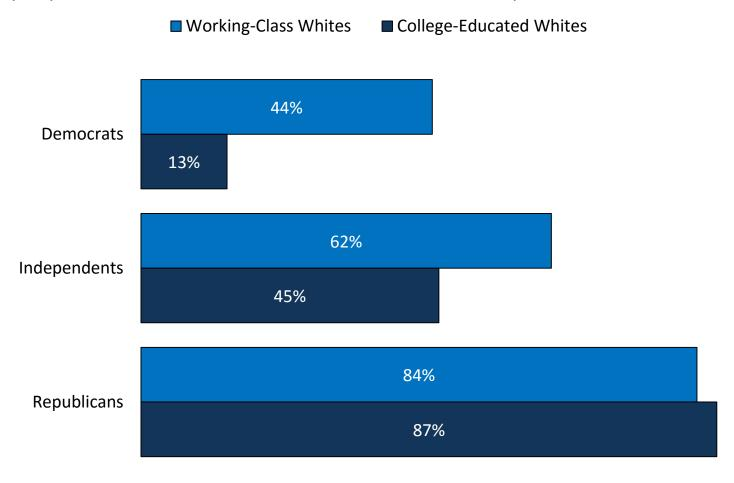


NOTE: Don't plan to vote (Vol.) and Don't know/Refused responses not shown. SOURCE: Kaiser Family Foundation/CNN Working-Class Whites Poll (conducted August 9-September 5, 2016)



Among White Democrats, Working Class More Likely than College Grads to Think Christian Values Are Under Attack

Percent who say they think that Christian values are under attack in America today:



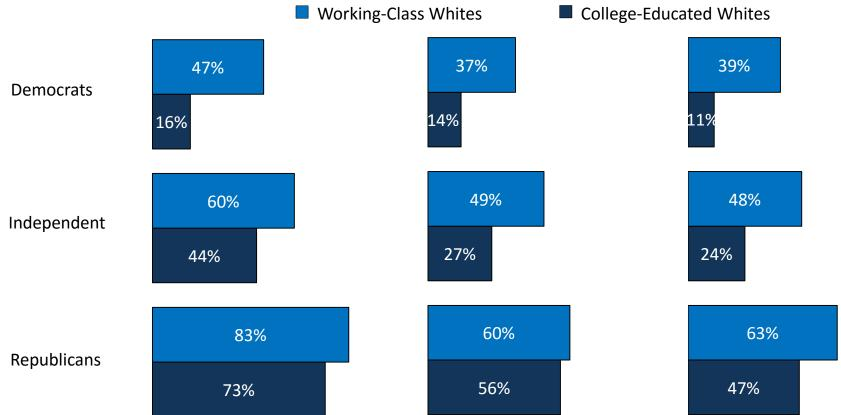


Among White Democrats, Working Class More Likely than College Grads to Attribute Negative Qualities to Recent Immigrants

Percent who agree that recent immigrants from Muslim countries increase the risk of terrorist attacks in the U.S.:

Percent who agree that recent immigrants from Latin American countries add to the crime problem:

Percent who agree that recent immigrants from Latin American countries take jobs away from Americans:





NOTE: Question wording abbreviated. See topline for full question wording.

SOURCE: Kaiser Family Foundation/CNN Working-Class Whites Poll (conducted August 9-September 5, 2016)