

January 2016 | Issue Brief

# The U.S. Global Health Budget: Analysis of Appropriations for Fiscal Year 2016

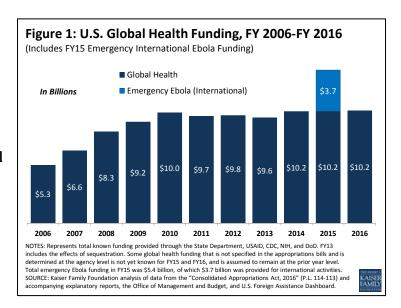
Adam Wexler, Allison Valentine and Jen Kates

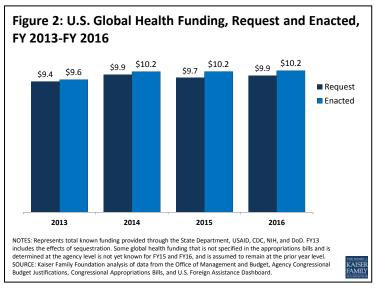
## **Overview**

After Congress provided an unprecedented level of emergency funding for Ebola in FY15 in response to the West African outbreak, beyond regular appropriations for global health programs, FY16 returned to business as usual. There was no additional emergency funding and global health amounts remained essentially flat funding compared to prior years. The FY16 Omnibus Appropriations bill, which was signed into law by the President on December 18, 2015, included an estimated \$10.2 billion in funding for global health programs continuing a trend of essentially flat funding since FY10 (see Figure 1).<sup>2</sup>

At the same time, because base funding within the international affairs budget,<sup>3</sup> which provides almost 90% of all global health funding,<sup>4</sup> declined in FY16, global health increased as a share of the international affairs budget for the second year, rising from 20% in FY12 to 23% in FY16 (see Table 1). Congress also continued its trend of providing more funding for global health than was requested by the President, which it has done in each of the past four years (see Figure 2).

Within the international affairs budget, most of the global health funding (\$8.5 billion) specified in the





FY16 Omnibus is provided through the Global Health Programs (GHP) account at U.S. Agency for International Development (USAID) and the State Department, which includes funding for the President's Emergency Plan for AIDS Relief (PEPFAR) and the President's Malaria Initiative (PMI), as well as other global health programs (see Figure 3 and Table 2). Within the GHP account, maternal and child health (MCH),

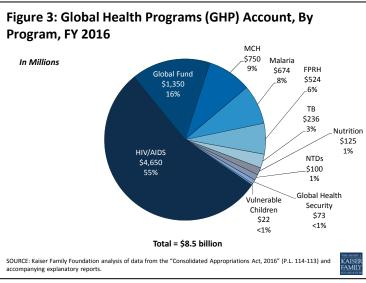
nutrition, and malaria, were the only three programs to increase compared to FY15; all other programs remained flat.

# **Funding by Program**

This section provides an overview of global health funding levels by program area as specified in the FY16 Omnibus Appropriations bill (unless otherwise stated, all comparisons are to FY15 enacted levels).

#### PEPFAR/BILATERAL HIV

PEPFAR's bilateral HIV funding through the GHP



account totaled \$4,650 million (\$330 million at USAID and \$4,020 million at the State Department), matching the FY15 level, but more than \$300 million less than its peak level of funding (\$4,959 million) provided in 2010. Bilateral HIV accounts for the largest share (55%) of any program area within the global health portfolio under the GHP account. It includes funding for microbicides research (\$45 million) and the U.S. contribution to the Joint United Nations Programme on HIV/AIDS (UNAIDS) (\$45 million). The Omnibus bill also provided \$128.4 million in HIV funding through the Centers for Disease Control and Prevention (CDC) and \$8 million for HIV programs at the Department of Defense (DoD); both totals match FY15 levels. Additional funding for HIV research at the National Institutes of Health (NIH) is not yet known (in FY15, it was \$451.2 million).

# GLOBAL FUND TO FIGHT AIDS, TUBERCULOSIS AND MALARIA (GLOBAL FUND)

The Omnibus bill included \$1,350 million for the U.S. contribution to the Global Fund, matching the FY15 level, which was \$300 million below the peak level of \$1,650 million provided in FY14. By law, U.S. contributions to the Global Fund may not exceed 33% of total contributions from all donors for a specified period; prior to the FY16 Omnibus bill, the period was from 2009 to the present. The FY16 Omnibus bill, adjusted this time period by making 2004 the starting year. The Global Fund accounts for the second largest share (16%) of U.S. funding for global health (in the GHP account).

#### **TUBERCULOSIS**

Funding for tuberculosis (TB) programs through the GHP account totaled \$236 million, which matches the FY15 level. Additional tuberculosis funding provided through the Economic Support Fund (ESF) and the newly reconstituted Assistance for Europe, Eurasia, and Central Asia (AEECA) account is not yet known (in FY15, \$6.3 million was provided for TB through the ESF account).

### **M**ALARIA

Malaria funding totaled \$674.0 million and was one of only three program areas under the GHP account that increased above FY15 levels (an increase of \$4.5 million or 1%). Additional malaria funding through the CDC and for research activities at the NIH is not yet known for the FY16 Omnibus; Malaria funding provided

through DoD is not yet known for either FY15 or the FY16 Omnibus (in FY15, CDC funding was \$11 million and NIH research funding was \$169 million; in FY14, DoD was \$17 million).

## FAMILY PLANNING & REPRODUCTIVE HEALTH (FP/RH)

Congress stated in the Omnibus bill that total bilateral funding for FP/RH programs should be "not less than \$575 million" (\$524 million through the GHP account and \$51 million through other accounts such as ESF and/or AEECA), matching the FY15 enacted bilateral funding level. <sup>6,7</sup> The Omnibus bill also included \$32.5 million for the U.S. contribution to the United Nations Population Fund (UNFPA), a decrease of \$2.5 million (7%) below the FY15 enacted level. While the Omnibus bill maintains existing policy requirements prohibiting the use of foreign assistance to pay for the performance of abortion as a method of family planning or to motivate or coerce any person to practice abortion, it does not include a reinstatement of the "Global Gag Rule," which required foreign non-governmental organizations (NGOs) to certify that they would not perform or promote abortion as a method of family planning using funds from any source as a condition for receiving U.S. funding — a provision that had been included in the House State and Foreign Operations (SFOPs) appropriations bill, but not the Senate version.

## MATERNAL & CHILD HEALTH (MCH)

MCH was one of the three programs that received increased funding in FY16 in the GHP account which totaled \$750 million in the FY16 Omnibus, a \$35 million (5%) increase above FY15 levels. This includes \$515 million in funding for bilateral programs, of which \$51.5 million is for Polio, and a \$235 million contribution to GAVI. The increase in MCH funding is entirely attributable to increased funding for GAVI (see below). Additional funding for MCH is provided to the CDC and State Department. Some additional MCH funding provided through other accounts at USAID, such as the ESF and Development Assistance (DA) accounts, is not yet known.

Specific components of MCH funding provided USAID as well as CDC and the State Department is as follows:

- **GAVI:** The U.S. contribution to GAVI, which is included under MCH funding in the GHP account, totaled \$235 million, a \$35 million (18%) increase above FY15.
- **Polio:** U.S. funding for polio programs is provided through USAID (as part of MCH funding via the GHP and ESF accounts) and CDC. Polio funding totaled \$59 million at USAID, matching FY15 levels, and \$169 million at CDC, a \$10 million (6%) increase above FY15 levels.
- **United Nations Children's Fund (UNICEF):** The U.S. contribution to UNICEF totaled \$132.5 million in the FY16 Omnibus, which essentially matches FY15 levels.<sup>8</sup>

#### **N**UTRITION

Nutrition funding through the GHP account totaled \$125 million in FY16, an increase of \$10 million (9%) above the FY15 level. Additional nutrition funding provided through other accounts, such as the ESF and DA accounts, is not yet known.

### **VULNERABLE CHILDREN**

Funding for vulnerable children, which is provided via the Displaced Children and Orphans Fund (DCOF) at USAID, totaled \$22.0 million in the GHP account in FY16 matching the FY15 level.

#### **GLOBAL HEALTH SECURITY**

The Global Health Security Agenda (GHSA), an effort launched in February 2014 aimed at improving global capabilities to prevent, detect, and respond to epidemics and other emerging public health threats, includes funding from multiple agencies. At USAID, funding for Global Health Security (formerly Pandemic Influenza and Other Emerging Threats) is provided through the GHP account and totaled \$72.5 million in the FY16 Omnibus, matching FY15 enacted levels. Funding for Global Public Health Protection at CDC, which includes funding for Global Disease Detection and Emergency Response as well as Global Public Health Capacity Development, totaled \$55.2 million essentially matching the FY15 level.

### OTHER GLOBAL HEALTH FUNDING

The U.S. provides additional global health funding in support of water, sanitation and hygiene (WASH) activities, for international global health research efforts conducted through the Fogarty International Center (FIC) at NIH, and for multilateral organizations, such as the World Health Organization (WHO) and the Pan American Health Organization (PAHO), that play an important role in addressing global issues. In FY16, Congress provided \$400.0 million for WASH projects, a \$17.5 million (5%) increase above the FY15 enacted funding level. It is important to note that WASH is considered a cross-cutting issue supported through direct appropriations as well as funding provided through other programs areas (e.g. HIV, MCH, etc.); the \$400.0 million in WASH funding provided through the FY16 Omnibus includes both direct appropriations as well as funding from other program areas and, therefore, is not included within the overall global health total. The FY15 Omnibus bill included \$70.4 million for international global health research activities at FIC (\$2.7 million or 4% above FY15). U.S. contributions to WHO and PAHO are not yet known.

# Other International Development Programs

The Omnibus bill provided funding for areas and agencies that are not directly involved in U.S. global health, but are related and may impact these efforts including: the Millennium Challenge Corporation (MCC), which is an independent U.S. foreign assistance agency that has the goal of reducing poverty in developing countries through supporting economic growth; Feed the Future (FtF), which is the U.S. Government's Global Hunger and Food Security Initiative; broader food assistance through Food for Peace (FFP) and McGovern-Dole International Food for Education and Child Nutrition (McGovern-Dole); and other funding through the State & Foreign Operations Development Assistance (DA), Economic Support Fund (ESF), and the Assistance for Europe, Eurasia and Central Asia (AEECA) accounts. Among these areas and accounts, the ESF account was the only one that declined (\$427.8 million or 9%) in the Omnibus bill, but this decline is largely attributable to funding being directed to the newly reconstituted AEECA account.<sup>5</sup> Funding for FtF and MCC remained flat, while funding for the DA account, FFP, and McGovern-Dole all increased (see Table 3).

Table 1: Comparison of Global Health Funding to International Affairs Budget, FY 2012 - FY 2016					
	FY12 (millions)	FY13 (millions)	FY14 (millions)	FY15 Omnibus (millions)	FY16 Omnibus (millions)
Global Health <sup>ii</sup>	\$9,792	\$9,571	\$10,150	\$10,159	\$10,219
of which International Affairs	\$8,793	\$8,607	\$9,019	\$9,028	\$9,076
International Affairs <sup>iii</sup>	\$54,368	\$51,906	\$50,885	\$50,886	\$54,560
of which Base (Enduring)	\$43,165	\$41,084	\$44,365	\$41,628	\$39,665
of which Overseas Contingency Operations (OCO)	\$11,203	\$10,822	\$6,520	\$9,258	\$14,895
Global Health share of International Affairs Budget (Base Funding)	20%	21%	20%	22%	23%

#### NOTES:

- i FY12 through FY14 are final funding amounts. FY15 and FY16 are preliminary estimates.
- ii Some global health funding (e.g. NIH funding for international HIV research) that is not earmarked by Congress in the appropriations bills and is determined at the agency level is not yet known for FY15 and FY16; for comparison purposes, any unknown global health funding amount is assumed to remain at the prior year level.
- iii International Affairs is Function 150 Account only and includes both Base (Enduring) and Overseas Contingency Operations (OCO) funding. OCO has historically included some funding for global health programs, but this amount is not yet known for the FY15 or FY16. The majority of U.S. global health funding is provided as part of Base (Enduring) funding.

Table 2: U.S. Funding for Global Health Programs, FY 2015 - FY 2016 <sup>i</sup>					
Department / Agency / Area	FY15 Omnibus	FY16 Omnibus	Difference		
USAID - Global Health Programs (GHP) (millions, %)					
HIV/AIDS	\$330.0	\$330.0	\$0 (0%)		
Tuberculosis	\$236.0	\$236.0	\$0 (0%)		
Malaria	\$669.5	\$674.0	\$4.5 (0.7%)		
Neglected Tropical Diseases (NTDS)	\$100.0	\$100.0	\$0 (0%)		
Global Health Security	\$72.5	\$72.5	\$0 (0%)		
Maternal & Child Health (MCH)	\$715.0	\$750.0	\$35 (4.9%)		
of which GAVI	\$200.0	\$235.0	\$35 (17.5%)		
of which Polio	\$51.5	\$51.5	\$0 (0%)		
Nutrition	\$115.0	\$125.0	\$10 (8.7%)		
Vulnerable Children	\$22.0	\$22.0	\$0 (0%)		
Family Planning & Reproductive Health (FP/RH) <sup>ii</sup>	\$524.0	\$524.0	\$0 (0%)		
Total USAID:	\$2,784.0	\$2,833.5	\$49.5 (1.8%)		
State - Global	Health Programs	(GHP)			
HIV/AIDS Bilateral	\$4,320.0	\$4,320.0	\$0 (0%)		
of which UNAIDS	\$45.0	\$45.0	\$0 (0%)		
Global Fund	\$1,350.0	\$1,350.0	\$0 (0%)		
Total State:	\$5,670.0	\$5,670.0	\$0 (0%)		
Total GH	P - State & USAID	ı			
Total USAID & State GHP:	\$8,454.0	\$8,503.5	\$49.5 (0.6%)		
State & Foreign Op	erations - Other	Accounts			
Family Planning & Reproductive Health (FP/RH) <sup>ii</sup>	\$51.1	\$51.1	\$0 (0%)		
ніV	\$0.2	Not Yet Known	-		
Maternal & Child Health (MCH)	\$117.6	Not Yet Known	-		
Polio	\$ <i>7.5</i>	\$7.5	\$0 (0%)		
Nutrition	\$21.2	Not Yet Known	-		
Other Public Health Threats	\$31.6	Not Yet Known			
Tuberculosis	\$6.3	Not Yet Known	-		

Table 2: U.S. Funding for Global Health Programs, FY 2015 - FY 2016 <sup>i</sup>						
Department / Agency / Area	FY15 Omnibus (millions)	FY16 Omnibus (millions)	Difference (millions, %)			
State & Foreign Operations - International Organizations & Programs (IO&P)						
United Nations Children's Fund (UNICEF)	\$132.0	\$132.5	\$0.5 (0.4%)			
United Nations Population Fund (UNFPA)	\$35.0	\$32.5	\$-2.5 (-7.1%)			
State & Foreign Operations - Contributions to International Organizations (CIO)						
World Health Organization (WHO	\$113.7	Not Yet Known	-			
Pan American Health Organization (PAHO)	\$65.7	Not Yet Known	-			
National Inst	itutes of Health (N	NIH)				
HIV Research	\$451.2	Not Yet Known	-			
Malaria Research	\$169.3	Not Yet Known	-			
Fogarty International Center (FIC)	\$67.8	\$70.4	\$2.7 (3.9%)			
Centers for Disease (	Control and Preve	ntion (CDC)				
Global HIV/AIDS	\$128.4	\$128.4	\$0 (0%)			
Global Immunization	\$208.6	\$219.0	\$10.4 (5%)			
Polio Eradication	\$158.8	\$169.0	\$10.2 (6.4%)			
Other Global/Measles	\$49.8	\$50.0	\$0.2 (0.3%)			
Parasitic Disease and Malaria	\$24.4	\$24.5	\$0.1 (0.5%)			
Global Public Health Protection	\$55.1	\$55.2	\$0.1 (0.1%)			
Global Disease Detection & Emergency Response	\$45.4	\$45.4	\$0 (0.1%)			
Global Public Health Capacity Development	\$9.8	\$9.8	\$0 (0.4%)			
Total CDC:	\$416.5	\$427.1	\$10.6 (2.5%)			
Department of Defense (DoD)						
HIV/AIDS	\$8.0	\$8.0	\$0 (0%)			
Malaria	\$17.5	Not Yet Known	-			
Total Global Health Funding						
Total Global Health Funding: <sup>i</sup>	\$10,158.6	\$10,219.4	\$60.7 (0.6%)			

#### NOTES:

i - FY15 and FY16 are preliminary estimates. Some global health funding amounts (e.g. NIH funding for international HIV research) are not earmarked by Congress in the Omnibus bill and are determined at the agency level; for comparison purposes, any unknown global health funding amount is assumed to remain at the prior year level.

ii - Both the FY15 Omnibus (P.L. 113-235) and the FY16 Omnibus (P.L. 114-113) state that, of the funding appropriated for bilateral assistance, "not less than \$575,000,000 should be made available for family planning/reproductive health." In recent years, final FP/RH funding amounts have been greater than the amount specified in the annual appropriations bills. For instance, according to data on ForeignAssistance.gov, final FY15 funding for FP/RH totaled \$621 million (includes both bilateral funding and the U.S. contribution to UNFPA).

Table 3: Other Related Non-Global Health Funding, FY 2015 - FY 2016					
Department / Agency / Area	FY15 Omnibus (millions)	FY16 Omnibus (millions)	Difference (millions, %)		
Development Assistance (DA)	\$2,507.0	\$2,781.0	\$274 (10.9%)		
Economic Support Fund (ESF)	\$4,746.8	\$4,319.0	\$-427.8 (-9%)		
of which Overseas Contingency Operations (OCO)	\$2,114.3	\$2,422.7	\$308.4 (14.6%)		
Assistance for Europe, Eurasia and Central Asia (AEECA)	-	\$929.7	-		
of which Overseas Contingency Operations (OCO)	-	\$438.6	-		
Feed the Future (FtF) Initiative <sup>i</sup>	\$1,000.6	\$1,000.6	\$0 (0%)		
Global Agriculture and Food Security Program (GAFSP) <sup>ii</sup>	-	\$43.0	-		
McGovern-Dole International Food for Education and Child Nutrition Program	\$191.6	\$201.6	\$10 (5.2%)		
Food for Peace (FFP-Title II) <sup>iii</sup>	\$1,466.0	\$1,716.0	\$250 (17.1%)		
Millennium Challenge Corporation (MCC)	\$899.5	\$901.0	\$1.5 (0.2%)		

#### NOTES:

- i The bill states that, of the funds appropriated for bilateral assistance, "not less than \$1,000,600,000 should be made available for food security and agricultural development programs."
- ii The FY15 Omnibus bill states that, of the funding appropriated for bilateral assistance programs, a portion "may be made available as a contribution to the Global Agriculture and Food Security Program if such contribution will not cause the United States to exceed 33 percent of the total amount of funds contributed to such program."
- iii According to the Explanatory Statement, the Omnibus bill provides \$1,466 million for Food for Peace Title II Grants and "an additional one-time increase of \$250,000,000 . . . [for] ongoing food assistance requirements as a result of growing conflicts throughout the world . . . [and] to respond to areas suffering from natural disasters."

# **Acronym List**

AEECA Assistance for Europe, Eurasia and Central Asia

CDC Centers for Disease Control and Prevention

DoD Department of Defense DA Development Assistance

DCOF Displaced Children and Orphans Fund

**ESF** Economic Support Fund

FP/RH Family Planning and Reproductive Health

FtF Feed the Future

FIC Fogarty International Center

FFP Food for Peace

GHP Global Health Programs

GHSA Global Health Security Agenda

MCC Millennium Challenge Corporation

MCH Maternal and Child Health
NIH National Institutes of Health

NGOs Non-Governmental Organizations
PAHO Pan American Health Organization

PEPFAR President's Emergency Plan for AIDS Relief

PMI President's Malaria Initiative SFOPs State & Foreign Operations

TB Tuberculosis

USAID U.S. Agency for International DevelopmentUNAIDS Joint United Nations Programme on HIV/AIDS

UNICEF United Nations Children's Fund UNFPA United Nations Population Fund WASH Water, Sanitation and Hygiene WHO World Health Organization

## **Endnotes**

<sup>&</sup>lt;sup>1</sup> The FY15 Omnibus bill (P.L. 113-235) included \$5.4 billion in total emergency Ebola funding, of which \$3.7 billion was provided for international activities (see Kaiser Family Foundation, "*The U.S. Response to Ebola: Status of the FY2015 Emergency Ebola Appropriation*," December 2015).

<sup>&</sup>lt;sup>2</sup> Total earmarked global health funding in the FY16 Omnibus bill (P.L. 114-113) was \$9.2 billion. Some global health funding is determined at the agency level, and is not earmarked by Congress in the annual appropriations bills (e.g. NIH estimates international HIV research. The estimated \$10.2 billion in total global health funding for FY16 assumes that funding determined by the agencies (HIV and malaria research at NIH, malaria programs at DoD, U.S. contributions to WHO and PAHO, and global health funding provided through the ESF and DA accounts at USAID) is maintained at FY15 levels. Totals do not include funding provided through Food for Peace (FFP) due to the unique nature of the program.

<sup>&</sup>lt;sup>3</sup> The international affairs budget is comprised of base funding, which supports enduring programs, and funding for Overseas Contingency Operations/Global War on Terrorism (OCO/GWOT), which has been defined by the Administration as "extraordinary, but temporary" funding supporting efforts in Iraq, Afghanistan, and Pakistan (see Congressional Research Service, State, Foreign Operations, and Related Programs: FY2015 Budget and Appropriations," December 8, 2014). The global health funding from USAID and the State Department detailed in this analysis is part of base funding in the international affairs budget. In the FY16 Omnibus bill, the total international affairs budget (base and OCO/GWOT) was \$54.6 billion, an increase of approximately \$3.6 billion from FY15 estimated levels. However, base funding, was \$39.7 billion, a decrease of \$2.0 billion from FY15 levels, while OCO/GWOT funding in the international affairs budget totaled \$14.9 billion in the FY16 Omnibus, a \$5.6 billion increase from FY15 levels. See "Consolidated Appropriations Act, 2016" (P.L. 114-113), and "FY 2016 Congressional Budget Justification – Department of State, Foreign Operations, and Related Programs".

<sup>&</sup>lt;sup>4</sup> The international affairs budget includes funding for global health programs provided through the U.S. Agency for International Development (USAID) and the Department of State. Additional global health funding is provided through the Centers for Disease Control and Prevention (CDC), the National Institutes of Health (NIH), and the Department of Defense (DoD).

<sup>&</sup>lt;sup>5</sup> The Assistance for Europe, Eurasia and Central Asia (AEECA) account was eliminated in FY13. Funding provided through this account was incorporated into other accounts (e.g. GHP and ESF). The FY16 Omnibus bill reestablishes the AEECA account.

<sup>&</sup>lt;sup>6</sup> Both the FY15 Omnibus (P.L. 113-235) and the FY16 Omnibus (P.L. 114-113) bills state that, of the funding appropriated for bilateral assistance, "not less than \$575,000,000 should be made available for family planning/reproductive health." Both bills also provide an additional funding for the U.S. contribution to the United Nations Population Fund (UNFPA) (\$35 million in FY15 and \$32.5 million in FY16). According to data on ForeignAssistance.gov, actual FY15 funding for FP/RH (bilateral and UNFPA) totaled \$616 million.

<sup>&</sup>lt;sup>7</sup> U.S. funding for UNFPA is provided through the International Organizations and Programs (IO&P) account at the State Department.

<sup>&</sup>lt;sup>8</sup> U.S. funding for UNICEF is provided through the International Organizations and Programs (IO&P) account at the State Department.

<sup>&</sup>lt;sup>9</sup> Congress stated in the Omnibus bill that "not less than \$400,000,000 shall be made available for water and sanitation supply projects pursuant to the Senator Paul Simon Water for the Poor Act of 2005."

<sup>&</sup>lt;sup>10</sup> WASH is considered a cross-cutting issue that receives funding from multiple accounts through both direct appropriations and as part of funding provided to other program areas (e.g. HIV and MCH). Since the FY16 Omnibus bill did not specify the accounts and program areas used to reach the \$400 million in WASH funding, this amount was not included in overall global health funding totals in order to prevent double-counting of funding.